

AC/DC Secondary-Side Synchronous Rectification and Rapid Charge[™] Interface Controller for Qualcomm[®] Quick Charge[™] 3.0

1 Description

The iW662 is an AC/DC secondary-side combo controller for Qualcomm[®] Quick Charge[™] 3.0 (QC3.0) which includes USB interface, secondary-to-primary communication and synchronous rectification functions in a single IC.

The iW662 resides on the secondary side of an AC/DC power supply and allows the adapter to be configured for multi-level output voltages from 3.6V to 12V in 200mV increments, depending on the voltage requested by the mobile device (MD). It can be used in Dialog's primary-side controlled AC/ DC systems to achieve fast voltage transition, low no-load power consumption, and fast dynamic load response.

The iW662 uses Dialog's proprietary XM-Comm secondary-to-primary digital communication technology. When paired with one of Dialog's primary-side controllers, the iW1790 or iW1796, the optocoupler can be completely eliminated in the system. The iW662 transmits all necessary information for rapid charge through the power transformer, including output voltage requests, output current limits, output voltage undershoot, output over-voltage, and fault and reset signals.

The iW662 is also an advanced synchronous rectifier (SR) controller with an integrated MOSFET driver, enabling discontinuous mode flyback converters with high efficiency operation. The device works with an external power MOSFET to replace the main rectifying diode on the secondary of a flyback converter, improving efficiency by reducing secondaryside conduction losses. Dialog's digital adaptive turn-off control technology minimizes turn-off deadtime, eliminating the need for an additional Schottky diode that is typically needed in parallel with the synchronous MOSFET in conventional synchronous rectifiers.

The iW662 and iW1790/iW1796 provide double-layer cable protection. On the secondary side, the iW662 incorporates Dialog's proprietary D+/D- over-voltage protection to address V_{BUS} D+/D- soft shorts. On the primary side, the iW1790/ iW1796 uses Dialog's advanced fault control technology to reduce the average output power during soft shorts without latch.

Qualcomm[®] Quick Charge[™] 3.0 is a product of Qualcomm Technologies, Inc.

2 Features

- XM-Comm proprietary secondary-to-primary digital communication transmits all information for rapid charge without an optocoupler: output voltage requests, output current limits, output voltage undershoot, over-voltage protection, and other fault and reset signals
- Lossless MOSFET V_{DS} sensing for SR timing control with digital adaptive turn-off control
- Optimized 5V MOSFET gate driver
- High-voltage drain sensing up to 100V with no additional external clamping circuits required
- Supports Qualcomm[®] Quick Charge[™] 3.0 technology High Voltage Dedicated Charging Port (HVDCP) to provide V_{BUS} from 3.6V to 12V in 200mV increments
- Double-layer cable protection:
 - » Secondary side (iW662): Proprietary D+/D- overvoltage protection (OVP) addresses V_{BUS} D+/D-soft shorts

- » Primary side (iW1790/iW1796): advanced fault control technology reduces average output power at fault conditions without latch
- Adaptive OVP/UV detection for most V_{BUS} levels
- Backward compatible with QC2.0 and USB Battery Charging Specification Revision 1.2 (USB BC1.2)
- Wide operating voltage range from 3V to 16V
- Programmable active fast discharge from a high voltage to 5V at MD unplug or from a high voltage level to a lower level upon request with built-in switch or external switch
- Intelligent low power mode enables < 20mW no-load power consumption
- 8-Lead SOIC package

Product Summary	
------------------------	--



AC/DC Secondary-Side Synchronous Rectification and Rapid Charge[™] Interface Controller for Qualcomm[®] Quick Charge[™] 3.0

3 Applications

• 18W/24W QC AC/DC adapters for smart phones, tablets, and other portable devices

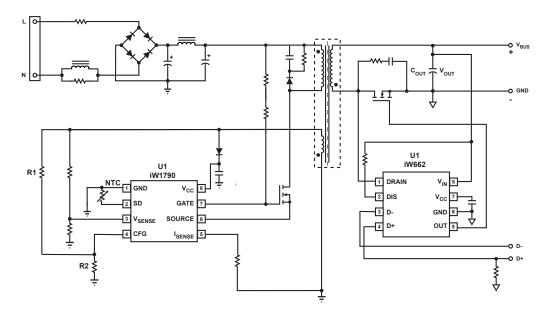


Figure 3.1 : iW662 18W/24W Typical Application Circuit for Multi-Level Output Voltage and Current (Using iW1790 as Primary-Side Controller. Achieving < 20mW No-Load Power Consumption.)

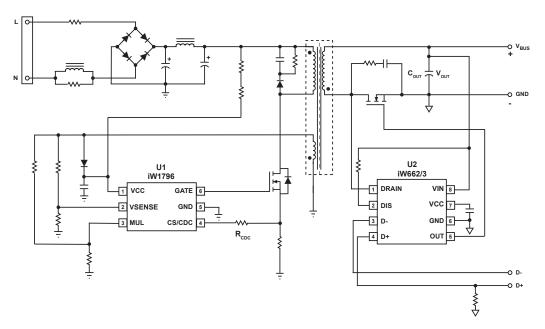


Figure 3.2 : iW1796 Typical Application Circuit for Multi-Level Output Voltage and Current (Using iW662/3 as Secondary-Side Controller for Rapid Charge Protocols. Achieving < 75mW No-Load Power Consumption (with ample margin) in Typical 15W Design.)

Product	Summary
---------	---------



AC/DC Secondary-Side Synchronous Rectification and Rapid Charge[™] Interface Controller for Qualcomm[®] Quick Charge[™] 3.0

4 Pinout Description

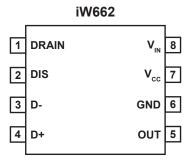


Figure 4.1 : 8-Lead SOIC Package

Pin No.	Pin Name	Туре	Pin Description
1	DRAIN	Analog Input	Synchronous rectifier MOSFET drain voltage sensing and the Pulse Linear Regulator (PLR) input.
2	DIS	Analog Output	Discharging circuit. Used for fast discharging of output capacitor.
3	D-	Analog Input	USB D- signal.
4	D+	Analog Input	USB D+ signal.
5	OUT	Output	Synchronous rectifier MOSFET driver.
6	GND	Ground	Ground.
7	V _{cc}	Power Input	LDO and PLR output. Connect this pin to a capacitor.
8	V _{IN}	Analog Input	Input of the internal LDO and output voltage sensing circuit. Connect to adapter/charger output for bias voltage. The internal LDO clamps the V_{CC} voltage at 5V when V_{IN} > 5V.



AC/DC Secondary-Side Synchronous Rectification and Rapid Charge[™] Interface Controller for Qualcomm[®] Quick Charge[™] 3.0

5 Absolute Maximum Ratings

Absolute maximum ratings are the parameter values or ranges which can cause permanent damage if exceeded. For maximum safe operating conditions, refer to Electrical Characteristics in Section 6.

Parameter	Symbol	Value	Units
V_{IN} DC supply voltage range (I _{CC} = 15mA max)	V _{IN}	-0.3 to 33	V
Continuous DC supply current at V_{IN} pin (V_{IN} = 25V)	I _{vo}	15	mA
Continuous DC supply current at V_{CC} pin (V_{CC} = 5.5V)	I _{VCC}	15	mA
Gate peak output current	Ι _G	±3	А
DRAIN pin voltage (Note 1)	V _D	-1.5 to 100	V
DRAIN pin peak current	I _{DRAIN}	-40 to 350	mA
OUT pin voltage	V _{OUT}	-0.6 to V _{CC} +0.6	V
V _{cc} pin voltage	V _{cc}	-0.6 to 6	V
DIS pin voltage	V _{DIS}	30	V
D+ pin voltage	V _{D+}	-0.3 to 7	V
D- pin voltage	V _{D-}	-0.3 to 7	V
Junction temperature	TJ	-40 to 150	°C
Storage temperature		-65 to 150	°C
ESD rating per JEDEC JESD22-A114 (D+ and D- pins)		± 6,000	V
ESD rating per JEDEC JESD22-A114 (all other pins)		± 2,000	V

Notes:

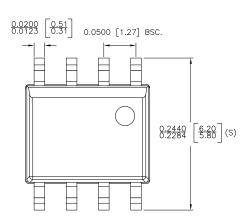
Note 1: The DRAIN pin voltage should not be below -0.6V for more than 500ns.

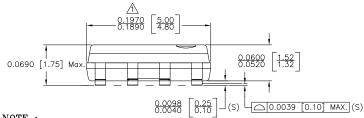
4 of 7

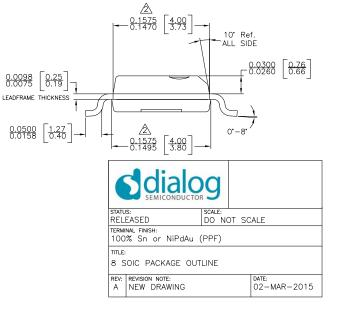


AC/DC Secondary-Side Synchronous Rectification and Rapid Charge™ Interface Controller for Qualcomm[®] Quick Charge[™] 3.0

6 Physical Dimensions







NOTE :

- ▲ DOES NOT INCLUDE MOLD FLASH, PROTRUSIONS OR GATE BURRS. MOLD FLASH, PROTRUSIONS AND GATE BURRS SHALL NOT EXCEED .006 INCH PER SIDE.
 ▲ DOES NOT INCLUDE INTER-LEAD FLASH OR PROTRUSIONS. INTER-LEAD FLASH AND PROTRUSIONS SHALL NOT EXCEED .010 INCH PER SIDE.
 3. THIS PART IS COMPLIANT WITH JEDEC SPECIFICATION MS-012.
- 4. LEAD SPAN/STAND OFF HEIGHT/COPLANARITY ARE CONSIDERED
- AS SPECIAL CHARACTERISTIC.(S)
- 5. CONTROLLING DIMENSIONS IN INCHES. [mm]

Product Summary



AC/DC Secondary-Side Synchronous Rectification and Rapid Charge[™] Interface Controller for Qualcomm[®] Quick Charge[™] 3.0

7 Ordering Information

	Options					
Part no.	V _{BUS} Range	k _{cc}	Primary-Side Controller	OVP Level	Package	Description
iW662-00-SO8	3.6V to 12V	0.422 for V _{BUS} = 3.6V to 8V Determined by constant max power for 8.2V to 12V	iW1790-08/ iW1796-08	Note 1	SOIC-8	Tape & Reel ²
iW662-01-SO8	3.6V to 12V	0.5 for V _{BUS} = 3.6V to 6V Determined by constant max power for 6.2V to 12V	iW1790-09/ iW1796-09	Note 1	SOIC-8	Tape & Reel ²
iW662-02-SO8	3.6V to 12V	0.5 for V _{BUS} = 3.6V to 8V Determined by constant max power for 8.2V to 12V	iW1790-09/ iW1796-09	Note 1	SOIC-8	Tape & Reel ²
iW662-03-SO8	3.6V to 12V	0.5 for V _{BUS} = 3.6V to 6V Determined by constant max power for 6.2V to 12V	iW1790-19/ iW1796-19	14.76V	SOIC-8	Tape & Reel ²
iW662-05-SO83	3.6V to 9V	0.422 for V_{BUS} = 3.6V to 9V	iW1790-08	Note 1	SOIC-8	Tape & Reel ²
iW662-08-SO83	3.6V to 9V	0.422 for V_{BUS} = 3.6V to 9V	iW1796-08	Note 1	SOIC-8	Tape & Reel ²
iW662-18-SO83	3.6V to 9V	0.422 for V_{BUS} = 3.6V to 9V	iW1790-18	11.07V	SOIC-8	Tape & Reel ²

Note 1: The OVP threshold is adjusted according to the nominal output voltage. For details, see the Discharge/UV/OV section of the electrical characteristics table in section 6.

Note 2: Tape & Reel packing quantity is 2,500/reel. Minimum packing quantity is 2,500.

Note 3: This option is a customized product option with 12V disabled. Adapters designed with this product option may not pass QC2.0 HVDCP compliancy test.

6 of 7



AC/DC Secondary-Side Synchronous Rectification and Rapid Charge[™] Interface Controller for Qualcomm[®] Quick Charge[™] 3.0

Disclaimer

Unless otherwise agreed in writing, the Dialog Semiconductor products (and any associated software) referred to in this document are not designed, authorized or warranted to be suitable for use in life support, life-critical or safety-critical systems or equipment, nor in applications where failure or malfunction of a Dialog Semiconductor product (or associated software) can reasonably be expected to result in personal injury, death or severe property or environmental damage. Dialog Semiconductor and its suppliers accept no liability for inclusion and/or use of Dialog Semiconductor products (and any associated software) in such equipment or applications and therefore such inclusion and/or use is at the customer's own risk.

Information in this document is believed to be accurate and reliable. However, Dialog Semiconductor does not give any representations or warranties, express or implied, as to the accuracy or completeness of such information. Dialog Semiconductor furthermore takes no responsibility whatsoever for the content in this document if provided by any information source outside of Dialog Semiconductor.

Dialog Semiconductor reserves the right to change without notice the information published in this document, including, without limitation, the specification and the design of the related semiconductor products, software and applications. Notwithstanding the foregoing, for any automotive grade version of the device, Dialog Semiconductor reserves the right to change the information published in this document, including, without limitation, the specification and the design of the related semiconductor products, software and applications, in accordance with its standard automotive change notification process.

Applications, software, and semiconductor products described in this document are for illustrative purposes only. Dialog Semiconductor makes no representation or warranty that such applications, software and semiconductor products will be suitable for the specified use without further testing or modification. Unless otherwise agreed in writing, such testing or modification is the sole responsibility of the customer and Dialog Semiconductor excludes all liability in this respect.

Nothing in this document may be construed as a license for customer to use the Dialog Semiconductor products, software and applications referred to in this document. Such license must be separately sought by customer with Dialog Semiconductor.

All use of Dialog Semiconductor products, software and applications referred to in this document is subject to Dialog Semiconductor's Standard Terms and Conditions of Sale, available on the company website (www.dialog-semiconductor.com) unless otherwise stated.

Dialog, Dialog Semiconductor and the Dialog logo are trademarks of Dialog Semiconductor Plc or its subsidiaries. All other product or service names and marks are the property of their respective owners.

Qualcomm is a trademark of Qualcomm Incorporated, registered in the United States and other countries. Qualcomm Quick Charge is a trademark of Qualcomm Incorporated. All Qualcomm Incorporated marks are used with permission.

© 2019 Dialog Semiconductor. All rights reserved.

RoHS Compliance

Dialog Semiconductor's suppliers certify that its products are in compliance with the requirements of Directive 2011/65/EU of the European Parliament on the restriction of the use of certain hazardous substances in electrical and electronic equipment. RoHS certificates from our suppliers are available on request.

Dialog Semiconductor's suppliers certify that its products are in compliance with the requirements of Directive 2011/65/EU of the European Parliament on the restriction of the use of certain hazardous substances in electrical and electronic equipment. RoHS certificates from our suppliers are available on request.

Contacting Dialog Semiconductor

United Kingdom (Headquarters) Dialog Semiconductor (UK) LTD Phone: +44 1793 757700

Germany Dialog Semiconductor GmbH Phone: +49 7021 805-0

The Netherlands Dialog Semiconductor B.V. Phone: +31 73 640 8822

Email info_pcbg@diasemi.com North America

Dialog Semiconductor Inc. Phone: +1 408 845 8500

Japan Dialog Semiconductor K. K. Phone: +81 3 5769 5100

Taiwan Dialog Semiconductor Taiwan

Phone: +886 281 786 222

www.dialog-semiconductor.com

Hong Kong Dialog Semiconductor Hong Kong Phone: +852 2607 4271

Korea Dialog Semiconductor Korea Phone: +82 2 3469 8200 China (Shenzhen) Dialog Semiconductor China Phone: +86 755 2981 3669

China (Shanghai) Dialog Semiconductor China Phone: +86 21 5424 9058

Product	Summary