

RapidCharge™ Dedicated Charging Port Controller for Qualcomm[®] Quick Charge™ 2.0 and Divider Mode

1 Description

The iW632 is a *RapidCharge™* Dedicated Charging Port (DCP) controller for Qualcomm® Quick Charge™ 2.0 (QC2.0) technology, optional Samsung Adaptive Fast Charging (AFC) and divider mode USB interface. It allows rapid charging of QC2.0 or divider mode enabled mobile devices (MDs), and it automatically identifies QC2.0, AFC and divider mode protocols. The iW632 resides on the USB port of the power adapter and allows the adapter to be configured for multi-level output such as 5V, 9V, or 12V depending on the voltage requested by MD. It can be used in DC/DC power converter systems to achieve smooth voltage transition and low no-load power consumption. The iW632 implements three output pins for output feedback ratio change, output over-voltage, and fault and reset signals. In addition, iW632 also implements proprietary D+/D- over-voltage protection (OVP) and proprietary D- impedance detection to address soft short issues in the output cables and connectors that can be caused by such things as a poor or loose connection between the cable connector and the socket, contamination in the USB connector, or a worn-out cable, and provides protection against the damages.

Dialog's innovative proprietary technology ensures that power supplies designed with the iW632 can provide multilevel output voltage configuration, smooth voltage transition and ultra-low no load power consumption.

2 Features

3 Applications

- Supports Qualcomm® QC2.0 High Voltage Dedicated Charging Port (HVDCP) Class A with voltage configuration of 5V, 9V, and 12V
- Supports divider mode with D+/D- at 2.7V/2.0V for 2.1A rapid charging
- Optionally supports Samsung Adaptive Fast Charging (AFC) for output voltage and current negotiation
- Backward compatible with USB Battery Charging Specification Revision 1.2 (USB BC1.2) DCP
- Backward compatible with Chinese Telecom Standard YD/T 1591-2009 Shorted Mode
- Automatically differentiates MDs and determines rapid charging protocols

- Proprietary D+/D- OVP and proprietary Dimpedance detection address soft short issues in the output cables and connectors and provides protection against damages
- Programmable active fast discharge from 9V/12V to 5V at MD unplug or from a high voltage level to a lower level upon request with built-in switch or external switch
- Normally OFF state with <120µA cut-off current during 5V steady-state operation to achieve ultra-low power consumption at no load
- Wide operating voltage range from 3V to 25V



• DC/DC converters/chargers for smart phones, tablets,

and other mobile devices

Qualcomm[®] Quick Charge[™] 2.0 is a product of Qualcomm Technologies, Inc.

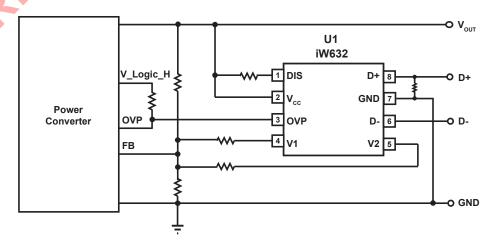


Figure 3.1: iW632 Typical Application Circuit

Product Summary Rev. 1.2 23-Nov-2018



RapidCharge™ Dedicated Charging Port Controller for Qualcomm[®] Quick Charge[™] 2.0 and Divider Mode

4 Pinout Description

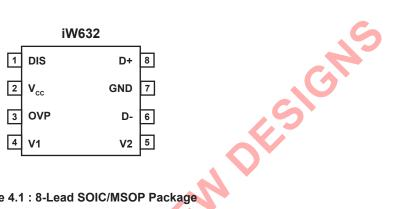


Figure 4.1: 8-Lead SOIC/MSOP Package

| Pin Number | Pin Name | Туре | Pin Description |
|------------|-----------------|-------------------------|--|
| 1 | DIS | Analog Output | Discharging circuit. Used for fast discharging of output capacitor. |
| 2 | V _{CC} | Power Supply | IC power supply. |
| 3 | OVP | Analog Output | External circuit drive. It is pulled down at OVP, and can be used to change external circuit signal. |
| 4 | V1 | Analog Output | External circuit drive. It is pulled down at 9V or 12V state, and can be used to change external circuit signal. |
| 5 | V2 | Analog Output | External circuit drive. It is pulled down at 12V state, and can be used to change external circuit signal. |
| 6 | D- | Analog Input/ Output | USB D- signal. It is used for QC2.0/AFC signal and divider mode. |
| 7 | GND | Ground | Ground. |
| 8 | D+ | Analog Input/ Output | USB D+ signal. It is used for QC2.0/AFC signal and divider mode. |



RapidCharge™ Dedicated Charging Port Controller for Qualcomm[®] Quick Charge™ 2.0 and Divider Mode

5 Absolute Maximum Ratings

Absolute maximum ratings are the parameter values or ranges which can cause permanent damage if exceeded.

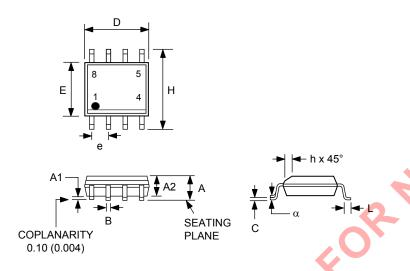
| Parameter | Symbol | Value | Units |
|--|-------------------|------------|-------|
| DIS (pin 1) voltage | V _{DIS} | 30 | V |
| V _{CC} (pin 2) voltage | V _{cc} | 30 | V |
| OVP (pin 3) voltage | V _{OVP} | 30 | V |
| V1 (pin 4) voltage | V _{V1} | -0.3 to 7 | V |
| V2 (pin 5) voltage | V _{V2} | -0.3 to 7 | V |
| D- (pin 6) voltage | V _D . | -0.3 to 7 | V |
| D+ (pin 8) voltage | V _{D+} | -0.3 to 7 | V |
| Continuous DC current at DRV pin (V _{DRV} =11V) | I _{DRV} | 25 | mA |
| Continuous DC supply current at V _{CC} pin (V _{CC} =12V) | l _{vcc} | 25 | mA |
| Peak current at DIS pin (V _{DIS} =12V) | I _{DIS} | 600 | mA |
| Maximum junction temperature | T _{JMAX} | 150 | °C |
| Operating junction temperature | T _{JOPT} | -40 to 150 | °C |
| Storage temperature | T _{STG} | -65 to 150 | °C |
| ESD rating per JEDEC JESD22-A114 (D+ and D- pins) | | 4000 | V |
| ESD rating per JEDEC JESD22-A114 (all other pins) | | 2000 | V |
| ESD rating per JEDEC JESD22-ATT4 (all other pins) | | | |



RapidCharge™ Dedicated Charging Port Controller for Qualcomm[®] Quick Charge[™] 2.0 and Divider Mode

6 Physical Dimensions

8-Lead Small Outline (SOIC) Package



| Symbol | Incl | nes | Millimeters | | | | |
|--------|-----------|-------|-------------|------|--|--|--|
| Syr | MIN | MAX | MIN | MAX | | | |
| Α | 0.053 | 0.069 | 1.35 | 1.75 | | | |
| A1 | 0.0040 | 0.010 | 0.10 | 0.25 | | | |
| A2 | 0.049 | 0.059 | 1.25 | 1.50 | | | |
| В | 0.014 | 0.019 | 0.35 | 0.49 | | | |
| С | 0.007 | 0.010 | 0.19 | 0.25 | | | |
| D | 0.189 | 0.197 | 4.80 | 5.00 | | | |
| E | 0.150 | 0.157 | 3.80 | 4.00 | | | |
| е | 0.050 BSC | | 1.27 BSC | | | | |
| I | 0.228 | 0.244 | 5.80 | 6.20 | | | |
| h | 0.10 | 0.020 | 0.25 | 0.50 | | | |
| L | 0.016 | 0.049 | 0.4 | 1.25 | | | |
| α | 0° | 8° | | | | | |

Compliant to JEDEC Standard MS12F

Controlling dimensions are in inches; millimeter dimensions are for reference only

This product is RoHS compliant and Halide free.

- Soldering Temperature Resistance:
 [a] Package is IPC/JEDEC Std 020D moisture sensitivity level 1
 - [b] Package exceeds JEDEC Std No. 22-A111 for solder immersion resistance; package can withstand 10 s immersion < 260°C

Dimension D does not include mold flash, protrusions or gate burrs. Mold flash, protrusions or gate burrs shall not exceed 0.15 mm per end. Dimension E1 does not include interlead flash or protrusion. Interlead flash or protrusion shall not exceed 0.25 mm per side.

The package top may be smaller than the package bottom. Dimensions D and E1 are determined at the outermost extremes of the plastic body exclusive of mold flash, tie bar burrs, gate burrs and interlead flash, but including any mismatch between the top and bottom of the plastic body.

Figure 6.1: Physical Dimensions of 8-Pin SOIC Package



RapidCharge™ Dedicated Charging Port Controller for Qualcomm® Quick Charge™ 2.0 and Divider Mode

Physical Dimensions (continued)

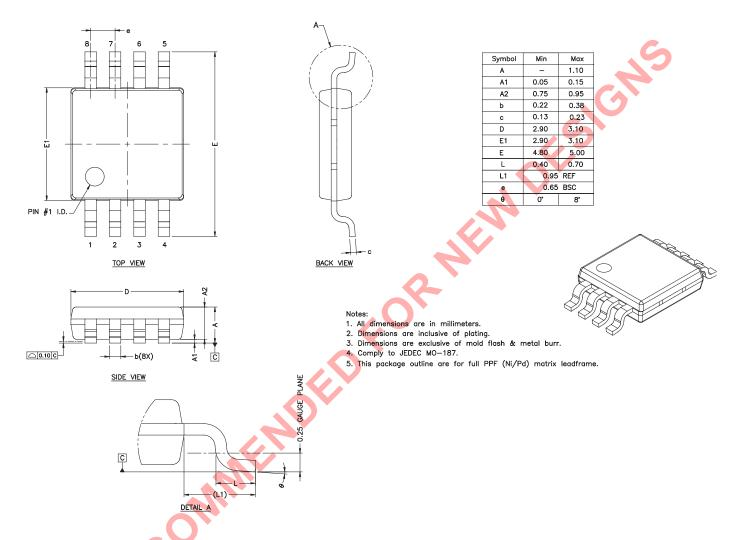


Figure 6.2 : Physical Dimensions of 8-Pin MSOP Package

7 Ordering Information

| Part Number | Options | Package | Description |
|---------------|---|---------|--------------------------|
| iW632-00-SO8 | Supports QC2.0 5V/9V/12V, AFC 5V2A, 9V1.67A, 12V1.25A and divider mode 2.1A ¹ | SOIC-8 | Tape & Reel ² |
| iW632-00-MSO8 | Supports QC2.0 5V/9V/12V, AFC 5V2A, 9V1.67A, 12V1.25A and divider mode 2.1A ¹ | MSOP-8 | Tape & Reel ² |
| iW632-01-SO8 | Supports QC2.0 5V/9V/12V, and divider mode 2.1A ¹ | SOIC-8 | Tape & Reel ² |
| iW632-01-MSO8 | Supports QC2.0 5V/9V/12V, and divider mode 2.1A ¹ | MSOP-8 | Tape & Reel ² |

Note 1: The current setting is only for information from iW632 to mobile devices. The actual current setting is determined by the power converter.

Note 2: Tape and reel packing quantity is 2,500/reel. Minimum ordering quantity is 2,500.

Product Summary Rev. 1.2 23-Nov-2018



RapidCharge™ Dedicated Charging Port Controller for Qualcomm[®] Quick Charge™ 2.0 and Divider Mode

Disclaimer

Information in this document is believed to be accurate and reliable. However, Dialog Semiconductor does not give any representations or warranties, expressed or implied, as to the accuracy or completeness of such information. Dialog Semiconductor furthermore takes no responsibility whatsoever for the content in this document if provided by any information source outside of Dialog Semiconductor.

Dialog Semiconductor reserves the right to change without notice the information published in this document, including without limitation the specification and the design of the related semiconductor products, software and applications.

Applications, software, and semiconductor products described in this document are for illustrative purposes only. Dialog Semiconductor makes no representation or warranty that such applications, software and semiconductor products will be suitable for the specified use without further testing or modification. Unless otherwise agreed in writing, such testing or modification is the sole responsibility of the customer and Dialog Semiconductor excludes all liability in this respect.

Customer notes that nothing in this document may be construed as a license for customer to use the Dialog Semiconductor products, software and applications referred to in this document. Such license must be separately sought by customer with Dialog Semiconductor.

All use of Dialog Semiconductor products, software and applications referred to in this document are subject to Dialog Semiconductor's Standard Terms and Conditions of Sale, available on the company website (www.dialog-semiconductor.com) unless otherwise stated.

Dialog and the Dialog logo are trademarks of Dialog Semiconductor plc or its subsidiaries. All other product or service names are the property of their respective owners.

Qualcomm is a trademark of Qualcomm Incorporated, registered in the United States and other countries. Qualcomm Quick Charge is a trademark of Qualcomm Incorporated. All Qualcomm Incorporated marks are used with permission.

© 2017 Dialog Semiconductor. All rights reserved.

RoHS Compliance

Dialog Semiconductor's suppliers certify that its products are in compliance with the requirements of Directive 2011/65/EU of the European Parliament on the restriction of the use of certain hazardous substances in electrical and electronic equipment. RoHS certificates from our suppliers are available on request.

Contacting Dialog Semiconductor

United Kingdom (Headquarters)

Dialog Semiconductor (UK) LTD Phone: +44 1793 757700

Germany

Dialog Semiconductor GmbH Phone: +49 7021 805-0

The Netherlands

Dialog Semiconductor B.V. Phone: +31 73 640 8822

Email

info_pcbg@diasemi.com

North America

Dialog Semiconductor Inc. Phone: +1 408 845 8500

Japan

Dialog Semiconductor K. K. Phone: +81 3 5425 4567

Taiwan

Dialog Semiconductor Taiwan Phone: +886 281 786 222

Web site:

www.dialog-semiconductor.com

Singapore

Dialog Semiconductor Singapore Phone: +65 64 8499 29

Hong Kong

Dialog Semiconductor Hong Kong Phone: +852 3769 5200

Korea

Dialog Semiconductor Korea Phone: +82 2 3469 8200 China (Shenzhen)

Dialog Semiconductor China Phone: +86 755 2981 3669

China (Shanghai)

Dialog Semiconductor China Phone: +86 21 5424 9058

Product Summary Rev. 1.2 23-Nov-2018