

AC/DC Secondary-Side Controller for Qualcomm[®] Quick Charge[™] 2.0 USB Interface with Soft-Short Protection

1.0 Features

- Supports Qualcomm[®] Quick Charge[™] 2.0 (QC2.0) technology High Voltage Dedicated Charging Port (HVDCP)
- Double-layer cable protection:
 - » Secondary side (iW629): Proprietary D+/D- overvoltage protection (OVP) addresses V_{BUS} D+/D- soft shorts
 - » Primary side (iW1780): SmartDefender™ smart hiccup technology reduces average output power at fault conditions without latch
- Proprietary secondary-to-primary digital communication eliminates discrete decoders in the primary side and simplifies system designs
- Single opto-coupler transmits all information for rapid charge: output voltage requests, output current limits, output voltage undershoot, over-voltage protection, and fault and reset signals
- Backward compatible with USB Battery Charging Specification Revision 1.2 (USB BC1.2) Dedicated Charging Port (DCP)
- Pin-to-pin compatible with iW626
- Programmable active fast discharge from 9V to 5V at mobile device (MD) unplug or upon request with built-in switch or external switch
- Normally OFF state with <120µA cut-off current during 5V steady-state operation to achieve <10mW power consumption at no load
- Wide operating voltage range from 3V to 25V
- Built-in opto-coupler LED driver with minimum driving current of 2mA
- 6-lead SOT-23 package



2.0 Description

The iW629 is an AC/DC secondary-side controller compatible with the Qualcomm Quick Charge 2.0 USB interface and secondary-to-primary communication protocol, allowing rapid charging of QC2.0-enabled mobile devices. The iW629 resides on the secondary side of an AC/DC power supply and allows the adapter to be configured for multi-level output such as 5V and 9V, depending on the voltage requested by the mobile device. It can be used in Dialog's primary-side controlled AC/DC systems to achieve fast voltage transition, low no-load power consumption, and fast dynamic load response.

The iW629 implements Dialog's proprietary secondary-toprimary digital communication technique. When paired with Dialog's primary-side iW1780 controller, the iW629 eliminates the discrete decoders in the primary side, simplifying system designs. It uses one opto-coupler to transmit all necessary information for rapid charging, including output voltage requests, output current limits, output voltage undershoot, output over-voltage, and fault and reset signals. It also has a built-in opto-coupler LED driver to minimize the bill of material cost.

The iW629 and iW1780 provide double-layer cable protection. On the secondary side, the iW629 incorporates Dialog's proprietary D+/D- over-voltage protection to address V_{BUS} D+/D- soft shorts. On the primary side, the iW1780 uses Dialog's SmartDefender advanced hiccup technology to reduce the average output power during soft shorts without latch.

Dialog's innovative, proprietary technology ensures that power supplies designed with the iW629 and iW1780 can provide multi-level output voltage configuration, with user-selected various output current limit combinations. Furthermore, the chipset can achieve <10mW no-load power consumption at 5V, 2A output setting and fast dynamic load response in typical AC/DC rapid charge adapter designs.

Qualcomm[®] Quick Charge[™] 2.0 is a product of Qualcomm Technologies, Inc.

3.0 Applications

• Rapid-charging AC/DC adapters for smart phones, tablets, and other portable devices





AC/DC Secondary-Side Controller for Qualcomm[®] Quick Charge[™] 2.0 USB Interface with Soft-Short Protection

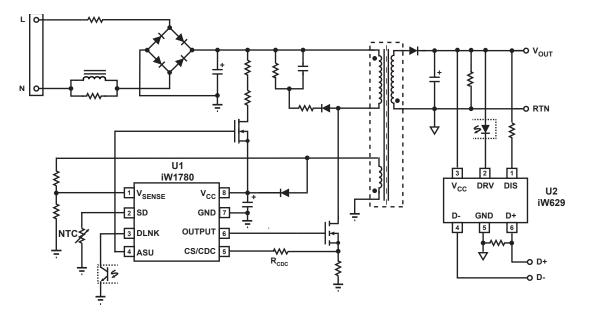


Figure 3.1: iW629 Typical Application Circuit for Multi-Level Output Voltage and Current (Using iW1780 as Primary-Side Controller. Achieving <10mW No-Load Power Consumption)

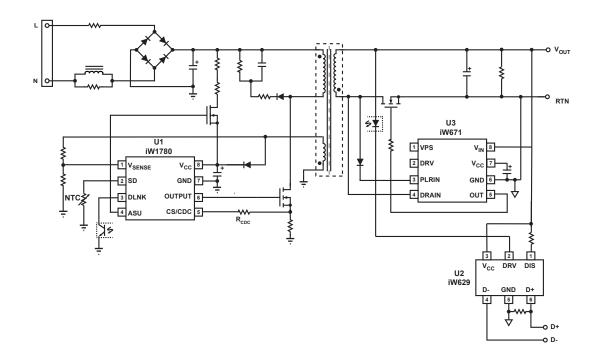


Figure 3.2: iW629 Typical Application Circuit for Multi-Level Output Voltage and Current (Using iW1780 as Primary-Side Controller and iW671 as Synchronous Rectifier Controller. Achieving < 20mW No-Load Power Consumption)



Rev. 0.5 Preliminary

iW629



AC/DC Secondary-Side Controller for Qualcomm[®] Quick Charge[™] 2.0 USB Interface with Soft-Short Protection

4.0 Pinout Description

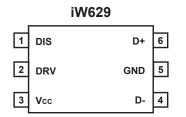


Figure 4.1: 6 Lead SOT-23 Package

Pin #	Name	Туре	Pin Description
1	DIS	Analog Output	Discharging circuit and external FET drive. Used for fast discharging of output capacitor. Also can be used for driving external FET.
2	DRV	Analog Output	External circuit drive. Can be used for opto-coupler LED drive with automatic current limiting for transmitting signals to primary side.
3	V _{cc}	Power Supply	IC power supply.
4	D-	Analog Input/ Output	USB D- signal.
5	GND	Ground	Ground.
6	D+	Analog Input	USB D+ signal.



AC/DC Secondary-Side Controller for Qualcomm[®] Quick Charge[™] 2.0 USB Interface with Soft-Short Protection

5.0 Absolute Maximum Ratings

Absolute maximum ratings are the parameter values or ranges which can cause permanent damage if exceeded.

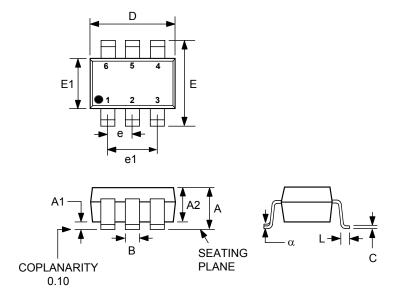
Parameter	Symbol	Value	Units
DIS (pin 1) voltage	V _{DIS}	30	V
DRV (pin 2) voltage	V _{DRV}	30	V
V _{CC} (pin 3) voltage	V _{CC}	30	V
D- (pin 4) voltage	V _{D-}	-0.3 to 7	V
D+ (pin 6) voltage	V _{D+}	-0.3 to 7	V
Continuous DC current at DRV pin (V _{DRV} = 11V)	I _{DRV}	25	mA
Continuous DC supply current at V_{CC} pin (V_{CC} = 12V)	I _{VCC}	25	mA
Peak current at DIS pin (V _{DIS} = 12V)	I _{DIS}	600	mA
Maximum junction temperature	T _{JMAX}	150	°C
Operating junction temperature	T _{JOPT}	-40 to 150	°C
Storage temperature	T _{STG}	-65 to 150	°C
ESD rating per JEDEC JESD22-A114 (D+ and D- pins)		4,000	V
ESD rating per JEDEC JESD22-A114 (all other pins)		2,000	V



AC/DC Secondary-Side Controller for Qualcomm[®] Quick Charge[™] 2.0 USB Interface with Soft-Short Protection

6.0 Physical Dimensions

6-Lead SOT Package



Millimeters				
MIN	MAX			
-	1.45			
0.00	0.15			
0.90	1.30			
0.30	0.50			
0.08	0.22			
2.90 BSC				
2.80 BSC				
1.60 BSC				
0.95 BSC				
1.90 BSC				
0.30	0.60			
0°	8°			
	MIN - 0.00 0.90 0.30 0.08 2.90 2.80 1.60 0.95 1.90 0.30			

Compliant to JEDEC Standard MO-178AB

Controlling dimensions are in millimeters

This package is RoHS compliant and Halide free.

Soldering Temperature Resistance:

[a] Package is IPC/JEDEC Std 020D Moisture Sensitivity Level 1

[b] Package exceeds JEDEC Std No. 22-A111 for Solder Immersion Resistance; packages can withstand 10 s immersion < 260°C</p>

Dimension D does not include mold flash, protrusions or gate burrs. Mold flash, protrusions or gate burrs shall not exceed 0.25 mm per side.

The package top may be smaller than the package bottom. Dimensions D and E1 are are determined at the outermost extremes of the plastic body exclusive of mold flash, tie bar burrs and interlead flash, but including any mismatch between top and bottom of the plastic body.

Part Number	Options	Package	Description
iW629-201	Supports QC2.0 5V/9V, k = 0.411 for 5V/9V CC limits, 4.75V undershoot threshold for 5V, $11k\Omega$ dynamic preload at 5V	SOT-23	Tape & Reel ²

Note 1: The iW629-20 is a customized product option with 12V disabled. Adapters designed with this product option may not pass QC2.0 HVDCP compliancy test.

Note 2: Tape & Reel packing quantity is 3,000/reel. Minimum ordering quantity is 3,000.





AC/DC Secondary-Side Controller for Qualcomm[®] Quick Charge[™] 2.0 USB Interface with Soft-Short Protection

Disclaimer

Information in this document is believed to be accurate and reliable. However, Dialog Semiconductor does not give any representations or warranties, expressed or implied, as to the accuracy or completeness of such information. Dialog Semiconductor furthermore takes no responsibility whatsoever for the content in this document if provided by any information source outside of Dialog Semiconductor.

Dialog Semiconductor reserves the right to change without notice the information published in this document, including without limitation the specification and the design of the related semiconductor products, software and applications.

Applications, software, and semiconductor products described in this document are for illustrative purposes only. Dialog Semiconductor makes no representation or warranty that such applications, software and semiconductor products will be suitable for the specified use without further testing or modification. Unless otherwise agreed in writing, such testing or modification is the sole responsibility of the customer and Dialog Semiconductor excludes all liability in this respect.

Customer notes that nothing in this document may be construed as a license for customer to use the Dialog Semiconductor products, software and applications referred to in this document. Such license must be separately sought by customer with Dialog Semiconductor.

All use of Dialog Semiconductor products, software and applications referred to in this document are subject to Dialog Semiconductor's Standard Terms and Conditions of Sale, unless otherwise stated.

© Dialog Semiconductor (UK) Ltd. All rights reserved.

RoHS compliance

Dialog Semiconductor complies to European Directive 2001/95/EC and from 2 January 2013 onwards to European Directive 2011/65/EU concerning Restriction of Hazardous Substances (RoHS/RoHS2).

Dialog Semiconductor's statement on RoHS can be found on the customer portal https://support.diasemi.com/. RoHS certificates from our suppliers are available on request.

Contacting Dialog Semiconductor

United Kingdom Dialog Semiconductor (UK) Ltd Phone: +44 1793 757700

Germany Dialog Semiconductor GmbH Phone: +49 7021 805-0

The Netherlands Dialog Semiconductor B.V. Phone: +31 73 640 88 22

Email info_pcbg@diasemi.com

North America Dialog Semiconductor Inc. Phone: +1 408 845 8500

Japan Dialog Semiconductor K. K.

Phone: +81 3 5425 4567 Taiwan

Dialog Semiconductor Taiwan Phone: +886 281 786 222

Web site: www.dialog-semiconductor.com

Singapore

Dialog Semiconductor Singapore Phone: +65 648 499 29

Hong Kong Dialog Semiconductor Hong Kong Phone: +852 2607 4271

Korea Dialog Semiconductor Korea Phone: +82 2 3469 8200

China Dialog Semiconductor (Shenzhen) Phone: +86 755 2981 3669

Dialog Semiconductor (Shanghai) Phone: +86 21 5424 9058

iW629

Product Summary

Rev. 0.5 Preliminary