

Single-Stage, High PF, Low THD Constant-Voltage/Constant-Current AC/DC Controller for LED Lighting up to 90W

1 Description

The iW3671 is a single-stage high-performance AC/DC primary-side-regulation PWM controller with power factor correction (PFC). It is designed to support flyback and buck-boost topologies at output power levels up to 90W. The iW3671 supports different types of loading including constant power (CP) loads such as a second-stage DC/DC converter; and constant resistance (CR) loads such as LED light strips.

The iW3671 uses Dialog's **PrimAccurate™** technology to provide accurate constant voltage (CV) and constant current (CC) regulation across AC line and load conditions. The digital control eliminates the need for external loop compensation while maintaining stability across all operating conditions. With Dialog's patented **PF-Boost**[™] technology, the iW3671 can achieve power factor (PF) greater than 0.9 and total harmonic distortion (THD) less than 20% at 50% or greater loading and across the entire AC line voltage range.

The iW3671 can achieve less than 150mW standby power loss while keeping excellent load transient response in CV mode. In addition, there is no audible noise during load transient or during startup, which is a typical shortcoming of most PFC CV controllers. Startup time is less than 0.25s with active startup circuit and advanced startup control in the iW3671.

The iW3671 also features various protections such as output over-voltage, output short-circuit, AC over-voltage, AC under-voltage, current-sense-resistor short, over-current and over-temperature protections. This ensures great system reliability.

2 Features

- Universal AC input voltage range 90V_{AC} ~ 305V_{AC}
- Supports up to 90W output power in tiny SOT-23 package
- CV mode AC line and load regulation < ±3%
- CC mode AC line and load regulation < ±5%
- PF > 0.9 and THD < 20% across AC line voltage for > 50% of full load
- Fast startup time < 0.25s
- Standby power < 150mW at 230V_{AC} input up to 90W with external active startup DFET circuit
- No audible noise across AC line and load conditions, and during load transient or startup

3 Applications

- Two-stage or single-stage LED lighting drivers
- AC-DC adapters, TVs, monitor power supplies that require power factor

- Wide operating supply voltage (V_{VCC}) range from 8.0V to 20V
- Comprehensive protection features
 - » Output over-voltage protection
 - » Output short-circuit protection
 - » AC over-voltage protection
 - » AC under-voltage protection (Brown-out)
 - » Cycle-by-cycle peak current limit
 - » Current-sense-resistor short protection
 - » Over-temperature protection

Single-Stage, High PF, Low THD Constant-Voltage/Constant-Current AC/DC Controller for LED Lighting up to 90W

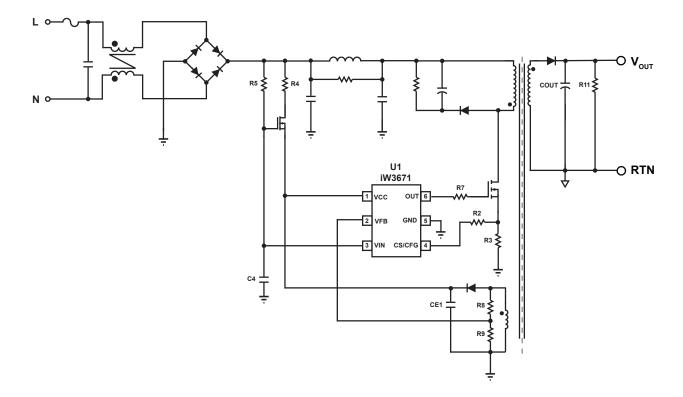


Figure 3.1 : iW3671 Typical Application for LED Power Supply

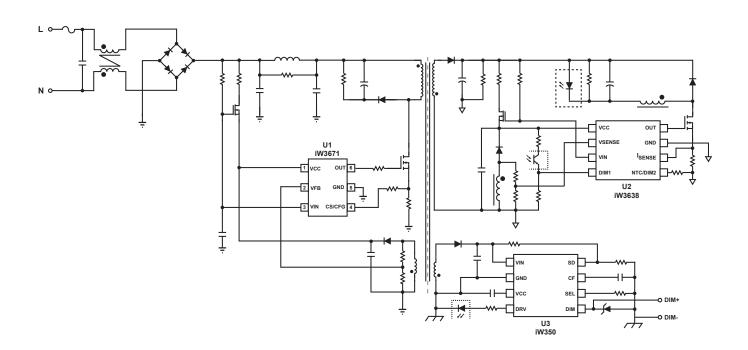


Figure 3.2 : iW3671 Application for 2-Stage Dimmable LED Driver with iW3638 and iW350

Product Summary

Rev. 0.3 Preliminary



Single-Stage, High PF, Low THD Constant-Voltage/Constant-Current AC/DC Controller for LED Lighting up to 90W

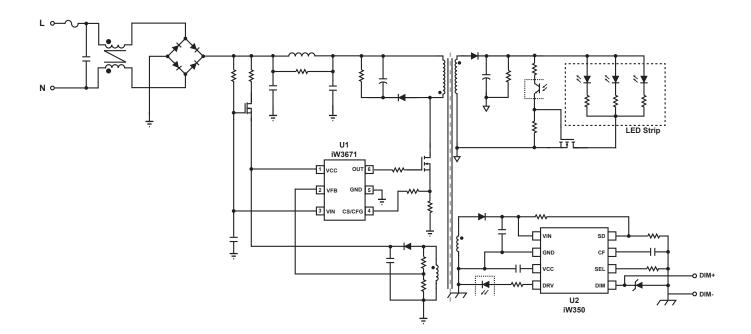
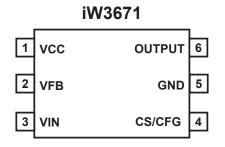


Figure 3.3 : iW3671 Application for Dimmable LED Light Strip Driver with iW350



Single-Stage, High PF, Low THD Constant-Voltage/Constant-Current AC/DC Controller for LED Lighting up to 90W

4 Pinout Description





Pin Number	Pin Name	Туре	Pin Description
1	VCC	Power Input	IC power supply.
2	VFB	Analog Input	Output voltage and transformer reset sense.
3	VIN	Analog Input	Input AC line voltage sense.
4	CS/CFG	Analog Input	Power MOSFET current sense and configuration.
5	GND	Ground	Ground reference.
6	OUTPUT	Analog Output	Power MOSFET gate drive .



Single-Stage, High PF, Low THD Constant-Voltage/Constant-Current AC/DC Controller for LED Lighting up to 90W

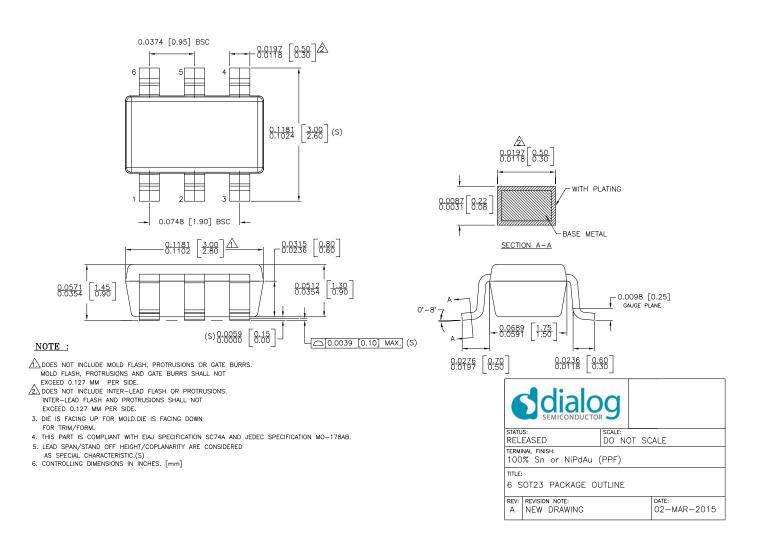
5 Absolute Maximum Ratings

Absolute maximum ratings are the parameter values or ranges which can cause permanent damage if exceeded. For maximum safe operating conditions, refer to Electrical Characteristics in Section 6.

Parameter	Symbol	Value	Units
DC supply voltage range (pin 1, I _{VCC} = 20mA max)	V _{VCC}	-0.3 to 22.0	V
Continuous DC supply current at VCC pin (V _{VCC} = 15V)	I _{VCC}	20	mA
V _{VIN} (pin 3)		-0.3 to 20.0	V
OUTPUT (pin 6)		-0.3 to 20.0	V
V_{VFB} (pin 2, $I_{VFB} \le 10$ mA)		-0.7 to 5.0	V
CS/CFG input (pin 4)		-0.3 to 5.0	V
Maximum junction temperature	T _{JMAX}	150	°C
Operating junction temperature	T _{JOPT}	-40 to 150	°C
Storage temperature	T _{STG}	-65 to 150	°C
Thermal resistance junction-to-ambient	θ _{JA}	100	°C/W
ESD rating per JEDEC JS-001-2017		±2,000	V
Latch-up test per JESD78E		±100	mA



Single-Stage, High PF, Low THD Constant-Voltage/Constant-Current AC/DC Controller for LED Lighting up to 90W 6 Physical Dimensions



7 Ordering Information

Part Number	Description	Package	Description
iW3671-00	Optimized for 1-stage or 2-stage CV applications	SOT-23	Tape & Reel ¹

Note 1: Tape & Reel packing quantity is 3,000/reel. Minimum packing quantity is 3,000.

Product	Summary
---------	---------



Single-Stage, High PF, Low THD Constant-Voltage/Constant-Current AC/DC Controller for LED Lighting up to 90W

Disclaimer

Unless otherwise agreed in writing, the Dialog Semiconductor products (and any associated software) referred to in this document are not designed, authorized or warranted to be suitable for use in life support, life-critical or safety-critical systems or equipment, nor in applications where failure or malfunction of a Dialog Semiconductor product (or associated software) can reasonably be expected to result in personal injury, death or severe property or environmental damage. Dialog Semiconductor and its suppliers accept no liability for inclusion and/or use of Dialog Semiconductor products (and any associated software) in such equipment or applications and therefore such inclusion and/or use is at the customer's own risk.

Information in this document is believed to be accurate and reliable. However, Dialog Semiconductor does not give any representations or warranties, express or implied, as to the accuracy or completeness of such information. Dialog Semiconductor furthermore takes no responsibility whatsoever for the content in this document if provided by any information source outside of Dialog Semiconductor.

Dialog Semiconductor reserves the right to change without notice the information published in this document, including, without limitation, the specification and the design of the related semiconductor products, software and applications. Notwithstanding the foregoing, for any automotive grade version of the device, Dialog Semiconductor reserves the right to change the information published in this document, including, without limitation, the specification and the design of the related semiconductor products, software and applications, in accordance with its standard automotive change notification process.

Applications, software, and semiconductor products described in this document are for illustrative purposes only. Dialog Semiconductor makes no representation or warranty that such applications, software and semiconductor products will be suitable for the specified use without further testing or modification. Unless otherwise agreed in writing, such testing or modification is the sole responsibility of the customer and Dialog Semiconductor excludes all liability in this respect.

Nothing in this document may be construed as a license for customer to use the Dialog Semiconductor products, software and applications referred to in this document. Such license must be separately sought by customer with Dialog Semiconductor.

All use of Dialog Semiconductor products, software and applications referred to in this document is subject to Dialog Semiconductor's Standard Terms and Conditions of Sale, available on the company website (www.dialog-semiconductor.com) unless otherwise stated.

Dialog, Dialog Semiconductor and the Dialog logo are trademarks of Dialog Semiconductor Plc or its subsidiaries. All other product or service names and marks are the property of their respective owners.

© 2020 Dialog Semiconductor. All rights reserved.

RoHS Compliance

Dialog Semiconductor's suppliers certify that its products are in compliance with the requirements of Directive 2011/65/EU of the European Parliament on the restriction of the use of certain hazardous substances in electrical and electronic equipment. RoHS certificates from our suppliers are available on request.

Contacting Dialog Semiconductor

United Kingdom (Headquarters) Dialog Semiconductor (UK) LTD Phone: +44 1793 757700

Germany Dialog Semiconductor GmbH Phone: +49 7021 805-0

The Netherlands Dialog Semiconductor B.V. Phone: +31 73 640 8822

Email info_pcbg@diasemi.com

North America

Dialog Semiconductor Inc. Phone: +1 408 845 8500

Japan Dialog Semiconductor K. K.

Phone: +81 3 5769 5100

Taiwan Dialog Somi

Dialog Semiconductor Taiwan Phone: +886 281 786 222 Web site: www.dialog-semiconductor.com

Hong Kong

Dialog Semiconductor Hong Kong Phone: +852 2607 4271

Korea Dialog Semiconductor Korea Phone: +82 2 3469 8200 China (Shenzhen) Dialog Semiconductor China Phone: +86 755 2981 3669

China (Shanghai) Dialog Semiconductor China Phone: +86 21 5424 9058

Product Summary

Rev. 0.3 Preliminary

06-Mar-2020

www.dialog-semiconductor.com