

Offline Digital Quasi-Resonant PWM Controller Optimized for 9V+ Applications with Option for Input OVP

1 Description

The iW1702 is a high performance, digital AC/DC power supply controller for high-power, peak current mode flyback converters. The device integrates a programmable light load mode of operation allowing the power supply designer to optimize for no-load power consumption and dynamic load response. It operates in quasi-resonant mode to provide high efficiency at heavy loads and minimizes the external component count while simplifying EMI design and lowering the total bill of material cost.

Dialog's *PrimAccurate*[™] primary-side sensing technology allows the iW1702 to eliminate the need for secondary-side feedback while achieving excellent line and load regulation. This proprietary digital control technology also eliminates the need for loop compensation components while maintaining stability over all operations. Pulse-by-pulse waveform analysis allows for a loop response that is much faster than traditional solutions, resulting in improved dynamic load response. The built-in power limit function enables optimized transformer design in universal off-line applications and allows for a wide input voltage range.

Dialog's innovative proprietary technology ensures that power supplies built with the iW1702 can achieve both the highest average active efficiency and less than 75mW no-load power consumption. Active start-up circuitry enables fast, yet smooth start-up into large capacitive loads at output voltages of 9V, 12V or higher, making it ideal for networking and monitor adaptor applications.

The iW1702 offers a full range of fault protection circuits including internal and external over-voltage protection (OVP). The external OVP feature can monitor either the input voltage or output voltage. The -0x/0xB and -3x/3xB options offer a supplemental output OVP, while the -1x/1xB options can monitor the input voltage, even during start-up, to protect from an over-voltage event on the input.

2 Features

- iW1702-0x/0xB and iW1702-3x/3xB options: external supplemental output over-voltage protection, optimized for 9V+ output voltages
- iW1702-1x/1xB options: external input over-voltage protection, supports 5V+ output voltages
- Adaptively controlled soft-start enables fast and smooth start-up into large capacitive loads (from 330µF to 6,000µF) at 9V+ output voltages
- Internal single-point fault protections against output short-circuit, output over-voltage and output overcurrent
- User-configurable light-load operation mode for optimized dynamic load response and no-load power consumption
- < 75mW no-load power consumption at 230V_{AC} with fast dynamic load response in typical 12V, 2A 24W compact adapter/charger
- **PrimAccurate™** Primary-side feedback eliminates optocouplers and simplifies design

3 Applications

- Power adapters for network devices and monitors
- Universal AC/DC adapters (5 45W)

- Proprietary optimized 79kHz maximum PWM switching frequency with quasi-resonant operation achieves best size, efficiency and common mode noise
- **EZ-EMI®** design enhances manufacturability
- Adaptive multi-mode PWM/PFM control improves efficiency
- User-configurable 5-level cable drop compensation provides design flexibility in iW1702-0x/0xB and iW1702-3x/3xB options
- Tight constant-voltage and constant current regulation across line and load range
- SmartDefender[™] smart hiccup technology helps to address issues of soft shorts in cables and connectors by effectively reducing the average output power at fault conditions without latch
- Optional on-chip internal over-temperature protection
- No audible noise over entire operating range
- Space-saving SOT-23 package

Offline Digital Quasi-Resonant PWM Controller Optimized for 9V+ Applications with Option for Input OVP

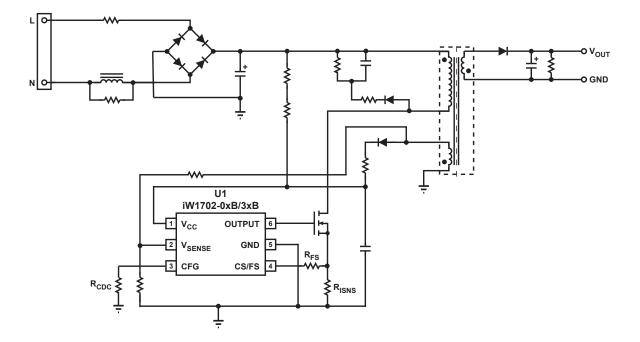


Figure 3.1 : iW1702 Typical Application Circuit (Achieving < 75mW No-Load Power Consumption in 12V, 2A 24W Adapter Design).

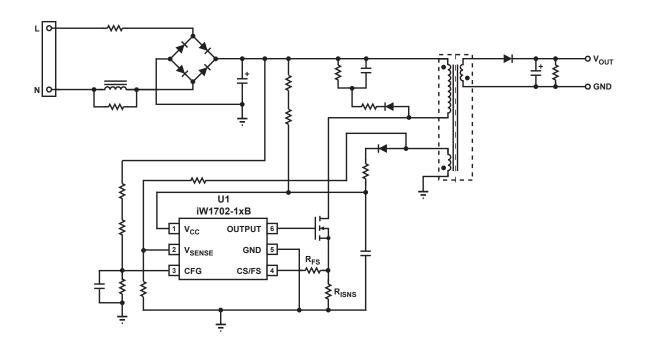


Figure 3.2 : iW1702-1xB Typical Application Circuit with Input Over-Voltage Protection.

Product Summary	Rev. 1.4			

24-Oct-2017

Offline Digital Quasi-Resonant PWM Controller Optimized for 9V+ Applications with Option for Input OVP

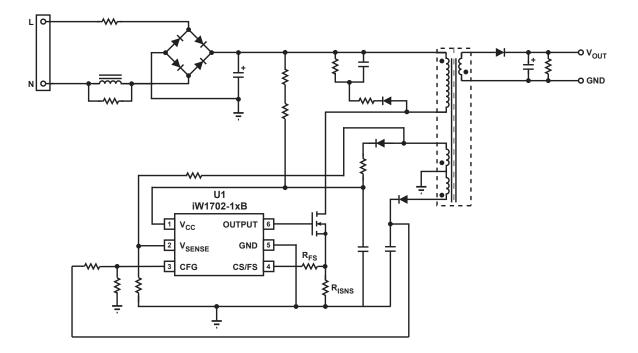


Figure 3.3 : iW1702-1xB Typical Application Circuit with Input Over-Voltage Protection Using Transformer Winding.

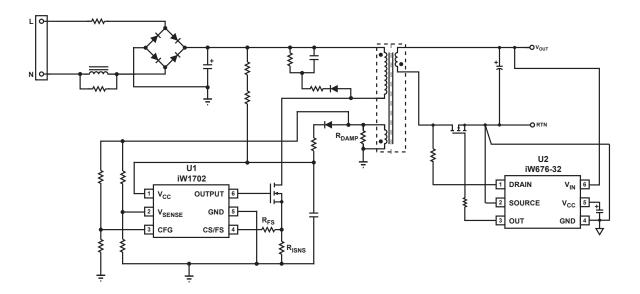


Figure 3.4 : iW1702 Typical Application Circuit with Supplement Output Over-Voltage Protection and iW676-32 Secondary Synchronous Rectifier Controller with Active Voltage Positioning.

Product Summary



Offline Digital Quasi-Resonant PWM Controller Optimized for 9V+ Applications with Option for Input OVP

4 Pinout Description

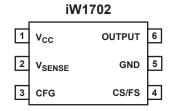


Figure 4.1 : 6-Lead SOT23 Package

Pin Number	Pin Name	Туре	Pin Description
1	V _{CC}	Power Input	IC power supply.
2	V _{SENSE}	Analog Input	Auxiliary voltage sense. It is used for primary-side regulation and detection of secondary-side load transient signal.
3	CFG	Analog Input	In iW1702-0x/0xB and iW1702-3x/3xB options, it is used for external cable drop compensation (CDC) configuration and supplemental output over-volt-age protection (OVP). In iW1702-1x/1xB options, it is dedicated to input OVP.
4	CS/FS	Analog Input	Primary-side current sense and minimum switching frequency configuration. It is used for cycle-by-cycle peak-current control and limit in primary-side CV/ CC regulation. It is also used for minimum switching frequency configuration.
5	GND	Ground	Ground.
6	OUTPUT	Output	Gate drive for the external MOSFET switch.

4 of 8



Offline Digital Quasi-Resonant PWM Controller Optimized for 9V+ Applications with Option for Input OVP

5 Absolute Maximum Ratings

Absolute maximum ratings are the parameter values or ranges which can cause permanent damage if exceeded.

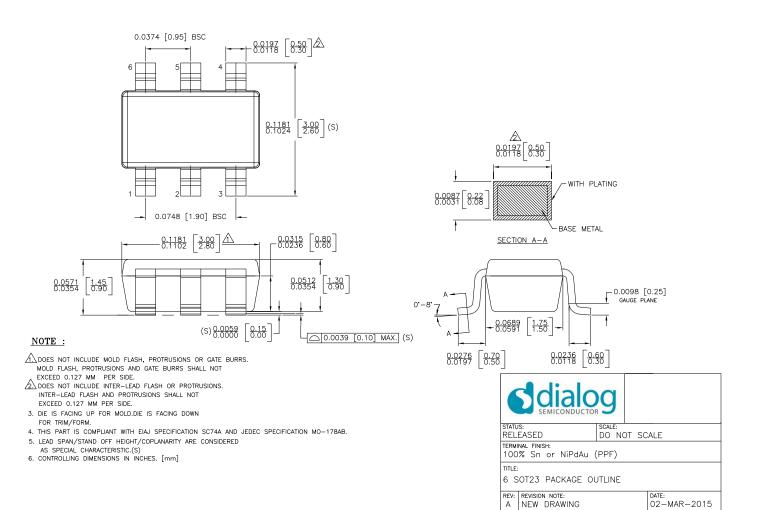
Parameter	Symbol	Value	Units
DC supply voltage range (pin 1, I _{CC} = 20mA max)	V _{cc}	-0.3 to 25.0	V
Continuous DC supply current at V_{CC} pin (V_{CC} = 15V)	I _{cc}	20	mA
OUTPUT (pin 6)		-0.3 to 20.0	V
V_{SENSE} input (pin 2, $I_{VSENSE} \le 10$ mA)		-0.7 to 4.0	V
CS/FS input (pin 4)		-0.3 to 4.0	V
CFG (pin 3, I _{CFG} ≤ 20mA)		-0.8 to 4.0	V
Maximum junction temperature	T _{JMAX}	150	°C
Operating junction temperature	T _{JOPT}	-40 to 150	°C
Storage temperature	T _{STG}	-65 to 150	°C
Thermal resistance junction-to-ambient	θ _{JA}	208	°C/W
ESD rating per JEDEC JESD22-A114		±2,000	V
Latch-up test per JESD78A		±100	mA

5 of 8



Offline Digital Quasi-Resonant PWM Controller Optimized for 9V+ Applications with Option for Input OVP

6 Physical Dimensions





Offline Digital Quasi-Resonant PWM Controller Optimized for 9V+ Applications with Option for Input OVP

7 Ordering Information

		Options ¹					
Part Number	Status	External CFG Over- Voltage Protection Option	CC Shutdown Voltage at 5V Output ²	Latch Conditions	CDC	Package	Description
iW1702-00	Not recommend for new design	Output	No CC Operation	No Latch	Yes	SOT-23	Tape & Reel ³
iW1702-31	Not recommend for new design	Output	0.75V	No Latch	Yes	SOT-23	Tape & Reel ³
iW1702-10	Not recommend for new design	Input	4V	No Latch	No	SOT-23	Tape & Reel ³
iW1702-00B	Active	Output	No CC Operation	No Latch	Yes	SOT-23	Tape & Reel ³
iW1702-31B	Active	Output	0.75V	No Latch	Yes	SOT-23	Tape & Reel ³
iW1702-10B	Active	Input	4V	No Latch	No	SOT-23	Tape & Reel ³

Note 1: For availability of additional options, please contact Marketing.

Note 2: Please refer to section 9.5 for CC shutdown voltage at different nominal output voltages.

Note 3: Tape and reel packing quantity is 3,000/reel. Minimum ordering quantity is 3,000.

7 of 8



Offline Digital Quasi-Resonant PWM Controller Optimized for 9V+ Applications with Option for Input OVP

Disclaimer

Information in this document is believed to be accurate and reliable. However, Dialog Semiconductor does not give any representations or warranties, expressed or implied, as to the accuracy or completeness of such information. Dialog Semiconductor furthermore takes no responsibility whatsoever for the content in this document if provided by any information source outside of Dialog Semiconductor.

Dialog Semiconductor reserves the right to change without notice the information published in this document, including without limitation the specification and the design of the related semiconductor products, software and applications.

Applications, software, and semiconductor products described in this document are for illustrative purposes only. Dialog Semiconductor makes no representation or warranty that such applications, software and semiconductor products will be suitable for the specified use without further testing or modification. Unless otherwise agreed in writing, such testing or modification is the sole responsibility of the customer and Dialog Semiconductor excludes all liability in this respect.

Customer notes that nothing in this document may be construed as a license for customer to use the Dialog Semiconductor products, software and applications referred to in this document. Such license must be separately sought by customer with Dialog Semiconductor.

All use of Dialog Semiconductor products, software and applications referred to in this document are subject to Dialog Semiconductor's Standard Terms and Conditions of Sale, available on the company website (www.dialog-semiconductor.com) unless otherwise stated.

Dialog and the Dialog logo are trademarks of Dialog Semiconductor plc or its subsidiaries. All other product or service names are the property of their respective owners.

© 2017 Dialog Semiconductor. All rights reserved.

RoHS Compliance

Dialog Semiconductor's suppliers certify that its products are in compliance with the requirements of Directive 2011/65/EU of the European Parliament on the restriction of the use of certain hazardous substances in electrical and electronic equipment. RoHS certificates from our suppliers are available on request.

Contacting Dialog Semiconductor

United Kingdom (Headquarters) Dialog Semiconductor (UK) LTD Phone: +44 1793 757700

Germany Dialog Semiconductor GmbH Phone: +49 7021 805-0

The Netherlands Dialog Semiconductor B.V. Phone: +31 73 640 8822

Email info_pcbg@diasemi.com

North America

Dialog Semiconductor Inc. Phone: +1 408 845 8500

Japan Dialog Semiconductor K. K. Phone: +81 3 5769 5100

Taiwan Dialog Semiconductor Taiwan

Phone: +886 281 786 222

www.dialog-semiconductor.com

Hong Kong Dialog Semiconductor Hong Kong Phone: +852 2607 4271

Korea Dialog Semiconductor Korea Phone: +82 2 3469 8200 China (Shenzhen) Dialog Semiconductor China Phone: +86 755 2981 3669

China (Shanghai) Dialog Semiconductor China Phone: +86 21 5424 9058

Product Summary

24-Oct-2017